DBS

Sterlite Tech

Resilient

India Equity Research | Mid Cap April 23, 2019 **Result Update**



Emkay Your success is our success

СМР	Target Price
Rs 208 as of (April 23, 2019)	Rs 417 (▼) 12 months
Rating	Upside
BUY (∎)	100.8 %

Change in Estimates

EPS Chg FY20E/FY21E	E (%)	-/-									
Target Price change (%	(19.8)										
Target Period (Months)	12										
Previous Reco		BUY									
Emkay vs Consensus	Emkay vs Consensus										
EPS Estimates											
	FY20E	FY21E									
Emkay	17.9	20.9									
Consensus	15.7	18.7									
Mean Consensus TP (1	2M)	Rs 366									
Stock Details											
Bloomberg Code		SOTL IN									
Face Value (Rs)		2									
Shares outstanding (mr	ı)	403									
52 Week H/L		400 / 181									
M Cap (Rs bn/USD bn)		84 / 1.20									
Daily Avg Volume (nos.)	2,211,417									
Daily Avg Turnover (US	\$ mn)	7.3									
Shareholding Pattern	Mar '19										
Promoters		53.8%									
Flls		6.0%									

Tomotors	55.070
Flls	6.0%
DIIs	10.8%
Public and Others	29.4%

Price Performance										
(%)	1M	3M	6M	12M						
Absolute	(7)	(29)	(35)	(41)						
Rel. to Nifty	(8)	(34)	(43)	(46)						

Relative price chart



Source: Bloomberg

This report is solely produced by Emkay Global. The following person(s) are responsible for the production of the recommendation:

Anubhav Gupta

anubhav.gupta@emkayglobal.com +91 22 6612 1336

Varshit Shah

varshit.shah@emkayglobal.com +91 22 6612 1358

forecasts. This is the eighth consecutive guarter of record profits, and, in our view, reflects a relatively manageable operating environment. Our earnings forecasts are unchanged. The stock has fallen 25% after China Mobile tender results were out in March. The fall in optic fiber cable (OF) prices in the Chinese market does not appear contagious as the demand in rest of the world is growing at 10%.

 SOTL's 4Q results stood out with rising contribution from the network designing business and long-term optic fiber supply contracts signed with clients. Management has maintained its FY20 net profit guidance of USD100mn on these strengths.

Sterlite Tech reported a strong Rs1.6bn in net profit for 4Q, which came in 9% above

Cutting TP to Rs417 as we now apply 20x FY21E PER vs. 29x FY20E PER due to the promoter share pledge overhang. Current valuations of 10x FY21E PER and EV/EBITDA of 6.1x FY21E do not factor in 22% FY19-21E EPS CAGR.

Network solutions revenue drives the beat

Strong earnings/4Q beat, Maintain BUY

SOTL delivered a strong set of 4Q results in all aspects. Net profit surged 47% YoY/10% QoQ to Rs1.6bn, driven by 112% revenue growth and 43% EBITDA growth yoy. EBITDA declined by 844bps YoY due to a change in the revenue mix and lower realizations. The services business contributed 52% to revenues in 4Q vs. 25% a year ago. For FY20/21E, we have factored in lower realizations for OF; however, capacity ramp-up should drive product revenue growth of 38/16%. We expect this to contribute 64/75% to overall revenues.

USD75bn data solution opportunity by 2023

The ongoing disruption in traditional telco networks has created attractive opportunities for turnkey solution providers for data networks. SOTL is benefiting from this huge opportunity (by 2023). It has developed capabilities that will enable it to capture the full value chain in data network capex. The current orderbook of Rs50bn from Indian telcos and government verifies the potential. We expect services revenue to contribute 36/25% in FY20/21E. EBITDA margins are improving at the same time as the business is benefiting from operating leverage.

Outlook and valuations

We forecast EPS growth of 27% in FY20 and 16% in FY21 YoY. This is driven by OF capacity ramp-up and execution of network solutions orderbook. We maintain our BUY rating on SOTL as the stock is trading at an unjustified PER of 9.9x FY21E. Key risks include 5G rollout delays globally and technology disruption in data transmission.

Please see our sector EAP (page 8): Emkay Alpha Portfolio – India SMID

Financial Snapshot (Consolidated)

(Rs mn)	FY17	FY18	FY19	FY20E	FY21E
Net Sales	24,489	31,771	50,873	68,949	80,796
EBITDA	5,189	7,494	11,272	14,404	16,280
EBITDA Margin (%)	21.2	23.6	22.2	20.9	20.2
APAT	2,014	3,324	5,712	7,185	8,368
EPS (Rs)	5.1	8.3	14.2	17.9	20.9
EPS (% chg)	29.2	63.9	71.8	25.8	16.5
ROE (%)	24.6	32.3	39.5	36.0	32.4
P/E (x)	41.1	25.1	14.6	11.6	10.0
EV/EBITDA (x)	17.7	12.3	8.9	7.2	6.1
P/BV (x)	9.4	7.1	4.8	3.7	2.9

Emkay Research is also available on www.emkayglobal.com, Bloomberg EMKAY<GO>, Reuters and DOWJONES. DBS Bank Ltd, DBS Vickers Securities (Singapore) Pte Ltd, its respective connected and associated corporations and affiliates are the distributors of the research reports, please refe to the last page of the report on Restrictions on Distribution. In Singapore, this research report or research reports and yeas may only be distributed to Institutional Investors, Expert Investors or Accredited Investors as defined in the Securities and Futures Act, Chapter 289 of Singapore

ED: ANISH MATHEW SA: DHANANJAY SINHA

Exhibit 1: Actual vs. Estimates (Q4FY19)

(Rs mn)	Actual	Estin	nates	% variation		
	Actual	Emkay	Consensus	Emkay	Consensus	
Sales	17,912	14,428	13,589	24%	32%	
EBITDA	3,151	3,158	2,848	0%	11%	
EBITDA Margin	17.6%	21.9%	21.0%	-430 bps	-337 bps	
PAT	1,637	1,506	1,445	9%	13%	

Source: Company, Emkay Research

Exhibit 2: Summary of quarterly results

Rs mn	Q4FY18	Q1FY19	Q2FY19	Q3FY19	Q4FY19	YoY %	QoQ %	FY18	FY19	YoY %
Sales	8,466	8,769	10,843	13,349	17,912	34.2	111.6	31,771	50,873	60.1
Cost of Revenue	3,300	3,339	4,337	6,300	10,897	73.0	230.2	12,723	24,872	95.5
as % of sales	39.0	38.1	40.0	47.2	60.8			40.0	48.9	
Employee Cost	905	925	1,343	1,493	1,350	-9.6	49.2	3,506	5,112	45.8
as % of sales	10.7	10.6	12.4	11.2	7.5		0.0	11.0	10.0	
Other expenses	2,058	2,056	2,430	2,617	2,514	-3.9	22.2	8,049	9,617	19.5
as % of sales	24.3	23.4	22.4	19.6	14.0		0.0	25.3	18.9	
Total Expenditure	6,263	6,320	8,111	10,410	14,761	41.8	135.7	24,278	39,601	63.1
EBITDA	2,203	2,449	2,733	2,939	3,151	7.2	43.0	7,494	11,272	50.4
Depreciation	525	448	492	512	498	-2.8	-5.1	1,822	1,950	7.0
EBIT	1,679	2,001	2,241	2,427	2,653	9.3	58.0	5,671	9,322	64.4
Other Income	172	73	60	104	132	26.6	-23.1	393	369	-6.1
Interest	253	231	244	274	307	11.9	21.3	1,038	1,055	1.6
РВТ	1,597	1,843	2,057	2,257	2,478	9.8	55.1	5,026	8,635	71.8
Тах	362	548	652	760	822	8.1	126.9	1,332	2,782	108.9
PAT before minority interest	1,235	1,295	1,406	1,497	1,656	10.6	34.1	3,694	5,854	58.5
(Profit)/loss from JV's/Ass/MI	106	73	92	(17)	(5)	-72.3	-104.5	370	142	-61.6
PAT before extra	1,130	1,222	1,314	1,514	1,661	9.7	47.0	3,324	5,712	71.8
Exceptional Items	(44)	(10)	(20)	(21)	(25)	17.6	-43.6	(44)	(76)	73.3
Reported PAT	1,086	1,212	1,294	1,493	1,637	9.6	50.7	3,280	5,636	71.8
Margins (%)						bps	bps			bps
EBIDTA	26.0	27.9	25.2	22.0	17.6	(443)	(844)	23.6	22.2	(143)
EBIT	19.8	22.8	20.7	18.2	14.8	(337)	(502)	17.9	18.3	47
EBT	18.9	21.0	19.0	16.9	13.8	(307)	(503)	15.8	17.0	116
PAT	14.6	14.8	13.0	11.2	9.2	(197)	(534)	11.6	11.5	(12)
Effective Tax rate	22.7	29.8	31.7	33.7	33.2	(52)	1,049	26.5	32.2	572

Source: Company, Emkay Research

Exhibit 3: Changes in earnings estimates

All fig in Rs mn		FY20E		FY21E			
(except % and EPS)	Old	New	% change	Old	New	% change	
EBITDA	62,528	68,949	10%	67,311	81,754	10%	
EBITDA margins, %	14,351	14,404	0%	16,244	16,280	0%	
Net profits	23.0%	20.9%	-206 bps	24.1%	19.9%	-206 bps	
EPS	7,185	7,185	0%	8,368	8,368	0%	

Source: Company, Emkay Research

Exhibit 4: Key assumptions

	FY16	FY17	FY18	FY19E	FY20E	FY21E
Optic fiber volume (mKM)	14	19	20	19	23	23
Optic fiber cable volume (mKM)	7	6	10	14	20	23
FTTH/Data Cables revenue	3,379	2,821	2,821	2,962	3,110	3,266
Solution revenue	4,000	3,400	5,210	15,983	22,300	28,098
Elitecore revenue	919	2,114	2,000	2,300	2,645	3,042

Source: Company, Emkay Research

Emkay Research is also available on www.emkayglobal.com, Bloomberg EMKAY<GO>, Reuters and DOWJONES. DBS Bank Ltd, DBS Vickers Securities (Singapore) Pte Ltd,its respective connected and associated corporations and affiliates are the distributors of the research reports, please refer to the last page of the report on Restrictions on Distribution. In Singapore, this research report or research real-ses may only be distributed to Institutional Investors, Expert Investors or Accredited Investors as defined in the Securities and Futures Act, Chapter 289 of Singapore

Exhibit 5: 1-yr fwd P/E chart

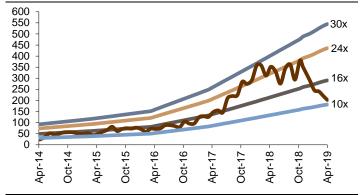
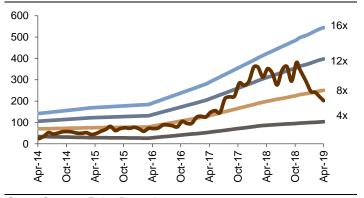


Exhibit 6: 1-yr fwd EV/EBITDA chart



Source: Company, Emkay Research

Source: Company, Emkay Research

Exhibit 7: Peer comparison

Companies	Мсар	Reco	TP		PER (x)		EV	/EBITDA	(x)		ROE(%)	
Companies	(USD m)	Reco	(Rs)	FY19E	FY20E	FY21E	FY19E	FY20E	FY21E	FY19E	FY20E	FY21E
Optic fiber manufacturers												
Fujikura Ltd	1,272	NA	NA	34.9	9.5	8.5	6.1	5.8	5.4	1.7	6.2	6.9
Prysmian SpA	4,827	NA	NA	10.8	9.5	8.2	8.3	6.6	5.8	18.8	17.3	18.4
Corning Inc	27,412	NA	NA	19.7	17.2	15.5	9.9	9.1	8.7	11.3	13.7	14.9
Yangtze Optical Fibre	3,896	NA	NA	9.6	15.0	14.9	11.7	22.2	16.8	25.3	12.8	11.2
Hengtong Optic-electric Co Ltd	6,365	NA	NA	14.6	11.8	13.0	12.4	10.1	NA	24.7	29.5	17.8
Average				17.9	12.6	12.0	9.7	10.8	9.2	16.4	15.9	13.8
Network Solution providers												
Amdocs Ltd	7,546	NA	NA	12.9	12.1	10.8	8.9	8.3		16.7	17.8	
Ciena Corp	5,964	NA	NA	20.9	16.7	14.6	11.9	9.1	8.5	14.6	15.6	15.6
Infinera Corp	885	NA	NA	(13.0)	(9.0)	50.4	47.2	55.7	9.0	(13.0)	(23.2)	(3.5)
Dycom Industries Inc	1,535	NA	NA	15.2	20.4	14.7	8.8	7.0	6.1	11.3	8.8	11.9
Average				9.0	10.0	22.6	19.2	20.0	7.9	7.4	4.7	8.0
Sterlite Tech	1,131	BUY	417	14.6	11.6	10.0	8.9	7.2	6.1	39.5	36.0	32.4

Source: Company, Emkay Research, Bloomberg

Emkay Research is also available on www.emkayglobal.com, Bloomberg EMKAY<GO>, Reuters and DOWJONES. DBS Bank Ltd, DBS Vickers Securities (Singapore) Pte Ltd,its respective connected and associated corporations and affiliates are the distributors of the research reports, please refer to the last page of the report on Restrictions on Distribution. In Singapore, this research report or research real-ses may only be distributed to Institutional Investors, Expert Investors or Accredited Investors as defined in the Securities and Futures Act, Chapter 289 of Singapore

Q4FY19 results highlights

Revenue

- 4Q revenue increased 112% YoY/34% QoQ to Rs17.9bn.
- FY19 revenue increased 60% YoY to Rs31.7bn.
- SOTL signed a new contract from one of the Top-5 cloud providers for end-to-end network solutions.
- Network solutions business contributed 52% to 4QFY19 revenues. For FY19, network solutions business contributed 37% of revenues.
- Order book to sales increased to 2x of FY19 sales as customers are booking capacities to secure fiber supplies.
- Order book increased to Rs105bn (+101% YoY, +3% QoQ).
- 70% of the order book is exports, driven by clients in Europe.

Margins

- EBITDA margin decreased 844bps YoY/443bps QoQ to 17.6%.
- Margins were lower due to 1) a change in revenue mix, 2) lower realization, and 3) cost of new capacity addition.
- Management believes that sustainable EBITDA margins are in the range of 18-20%.
- Management has guided EBITDA margin of 25-26% in the product business and 11% in the network solution business.

Profitability and balance sheet

- Interest cost increased 12% QoQ to Rs307mn amid an increase in debt due to an acquisition and capital expenditures.
- Net profit increased 47% YoY/9.7% QoQ to Rs1.6bn, driven by strong revenue beat.
- SOTL has maintained its USD100mn profit guidance for FY2020 despite the softening in OF prices.
- Balance sheet contains contract assets of Rs11bn. Majority of this is receivables, inventories and WIP for system integrated business.
- Net debt was Rs17bn (flat QoQ due to strong operating cash flow) as at Mar'19 (due to capex of Rs6bn and an acquisition worth Rs4.7bn).
- D/E reduced to 1.0x from 1x in Sep-18. Interest coverage is comfortable at 7.0x/9.3x for FY20E/FY21E.
- Management is confident of sustainable ROCE of 25% in the long term.
- The company has declared a dividend of Rs3.5/sh (payout ratio of 30% including DDT).

Update on Capex

- A 10mn KM optic fiber plant has commenced operations and another 10mn KM plant will begin operations by the end of 2QFY20.
- New capacities will meaningfully contribute to revenues from 2HFY20 onward.

Industry outlook

- Fiber prices globally and in India are at USD7/KM. Fiber prices in Europe are USD7.5/KM.
- SOTL's realization is currently in the range of USD7.2-7.5 due to higher exposure to Europe.
- Demand continues to improve with internet companies such as Facebook, Google, and Amazon creating their own data networks.
- India demand is currently driven by JIO (4G back-haul, 5G rollout, and FTTH) and Bharat Net phase-2.

Emkay Research is also available on www.emkayglobal.com, Bloomberg EMKAY<GO>, Reuters and DOWJONES. DBS Bank Ltd, DBS Vickers Securities (Singapore) Pte Ltd, its respective connected and associated corporations and affiliates are the distributors of the research reports, please refer to the last page of the report on Restrictions on Distribution. In Singapore, this research report or research report or research reports and anyses may only be distributed to Institutional Investors, Expert Investors or Accredited Investors as defined in the Securities and Futures Act, Chapter 289 of Singapore

Key Financials (Consolidated)

Income Statement

Y/E Mar (Rs mn)	FY17	FY18	FY19	FY20E	FY21E
Net Sales	24,489	31,771	50,873	68,949	80,796
Expenditure	19,299	24,278	39,601	54,545	64,515
EBITDA	5,189	7,494	11,272	14,404	16,280
Depreciation	1,592	1,822	1,950	2,790	3,231
EBIT	3,597	5,671	9,322	11,615	13,050
Other Income	235	393	369	407	428
Interest expenses	1,229	1,038	1,055	1,693	1,494
PBT	2,602	5,026	8,635	10,329	11,983
Тах	397	1,332	2,782	2,944	3,415
Extraordinary Items	(11)	(135)	720	0	0
Minority Int./Income from Assoc.	0	0	0	0	0
Reported Net Income	2,003	3,190	6,431	7,185	8,368
Adjusted PAT	2,014	3,324	5,712	7,185	8,368

Balance Sheet

Y/E Mar (Rs mn)	FY17	FY18	FY19	FY20E	FY21E
Equity share capital	797	802	805	805	805
Reserves & surplus	8,004	10,951	16,388	21,884	28,090
Net worth	8,801	11,753	17,193	22,689	28,895
Minority Interest	452	820	954	1,154	1,354
Loan Funds	10,925	11,775	19,175	22,175	17,675
Net deferred tax liability	(34)	222	744	787	913
Total Liabilities	20,143	24,570	38,066	46,805	48,838
Net block	13,037	12,252	24,679	26,446	25,716
Investment	232	285	353	353	353
Current Assets	15,148	21,010	40,897	50,152	58,640
Cash & bank balance	1,648	2,746	2,435	1,121	1,301
Other Current Assets	3,182	5,823	7,637	8,227	9,526
Current liabilities & Provision	8,932	12,548	32,057	34,340	40,066
Net current assets	6,216	8,463	8,840	15,812	18,575
Misc. exp	0	0	0	0	0
Total Assets	20,143	24,570	38,066	46,805	48,838

Y/E Mar (Rs mn)	FY17	FY18	FY19	FY20E	FY21E
PBT (Ex-Other income) (NI+Dep)	2,368	4,633	8,267	9,921	11,555
Other Non-Cash items	0	0	0	0	0
Chg in working cap	110	(894)	(166)	(8,241)	(2,457)
Operating Cashflow	4,902	5,268	8,324	3,219	10,408
Capital expenditure	(2,194)	(3,949)	(15,001)	(4,558)	(2,500)
Free Cash Flow	2,708	1,320	(6,677)	(1,338)	7,908
Investments	(67)	(53)	(68)	0	0
Other Investing Cash Flow	0	0	0	0	0
Investing Cashflow	(2,027)	(3,609)	(14,700)	(4,150)	(2,072)
Equity Capital Raised	6	5	3	0	0
Loans Taken / (Repaid)	36	851	7,400	3,000	(4,500)
Dividend paid (incl tax)	(599)	(599)	(965)	(1,689)	(2,162)
Other Financing Cash Flow	(218)	220	683	0	0
Financing Cashflow	(2,005)	(562)	6,066	(382)	(8,156)
Net chg in cash	871	1,097	(311)	(1,313)	180
Opening cash position	777	1,648	2,746	2,435	1,121
Closing cash position	1,648	2,746	2,435	1,121	1,301

Source: Company, Emkay Research

Emkay Research is also available on www.emkayglobal.com, Bloomberg EMKAY<GO>, Reuters and DOWJONES. DBS Bank Ltd, DBS Vickers Securities (Singapore) Pte Ltd,its respective connected and associated corporations and affiliates are the distributors of the research reports, please refer to the last page of the report on Restrictions on Distribution. In Singapore, this research report or research reports and yea of the institutional Investors, Expert Investors or Accredited Investors as defined in the Securities and Futures Act, Chapter 289 of Singapore

ED: ANISH MATHEW SA: DHANANJAY SINHA

Profitability (%)	FY17	FY18	FY19	FY20E	FY21E
EBITDA Margin	21.2	23.6	22.2	20.9	20.2
EBIT Margin	14.7	17.9	18.3	16.8	16.2
Effective Tax Rate	15.2	26.5	32.2	28.5	28.5
Net Margin	9.0	11.6	11.5	10.7	10.6
ROCE	19.6	27.1	30.9	28.3	28.2
ROE	24.6	32.3	39.5	36.0	32.4
RoIC	21.2	31.9	38.0	32.2	31.0
Per Share Data (Rs)	FY17	FY18	FY19	FY20E	FY21E
EPS	5.1	8.3	14.2	17.9	20.9
CEPS	9.1	12.8	19.1	24.9	28.9
BVPS	22.1	29.3	42.9	24.9 56.6	72.1
DPS	1.3	29.3	3.5	4.5	5.2
DFS	1.3	2.0	3.0	4.5	J.2
Valuations (x)	FY17	FY18	FY19	FY20E	FY21E
PER	41.1	25.1	14.6	11.6	10.0
P/CEPS	22.9	16.2	10.9	8.3	7.2
P/BV	9.4	7.1	4.8	3.7	2.9
EV / Sales	3.8	2.9	2.0	1.5	1.2
EV / EBITDA	17.7	12.3	8.9	7.2	6.1
Dividend Yield (%)	0.6	1.0	1.7	2.2	2.5
Gearing Ratio (x)	FY17	FY18	FY19	FY20E	FY21E
Net Debt/ Equity	1.1	0.8	1.0	0.9	0.6
Net Debt/EBIDTA	1.8	1.2	1.5	1.5	1.0
Working Cap Cycle (days)	68.1	65.7	46.0	77.8	78.0
Growth (%)	FY17	FY18	FY19	FY20E	FY21E
Revenue	14.2	29.7	60.1	35.5	17.2
EBITDA	13.0	44.4	50.4	27.8	13.0
EBIT	7.8	57.7	64.4	24.6	12.4
PAT	30.2	59.2	101.6	11.7	16.5
	Q4FY18	Q1FY19	Q2FY19	Q3FY19	Q4FY19
Quarterly (Rs mn)					
Quarterly (Rs mn) Revenue	8,466	8,769	10,843	13,349	17,912
Revenue	8,466	8,769 2,449	,	13,349 2,938	
Revenue EBITDA	8,466 2,203	2,449	2,733	2,938	3,151
Revenue EBITDA EBITDA Margin (%)	8,466 2,203 26.0	2,449 27.9	2,733 25.2	2,938 22.0	3,151 17.6
Revenue EBITDA EBITDA Margin (%) PAT	8,466 2,203 26.0 989	2,449 27.9 1,421	2,733 25.2 1,061	2,938 22.0 1,969	17,912 3,151 17.6 1,979 4.9
Revenue EBITDA EBITDA Margin (%)	8,466 2,203 26.0	2,449 27.9	2,733 25.2	2,938 22.0	3,15 ⁻ 17.0 1,979
Revenue EBITDA EBITDA Margin (%) PAT EPS (Rs)	8,466 2,203 26.0 989	2,449 27.9 1,421	2,733 25.2 1,061	2,938 22.0 1,969	3,151 17.6 1,979 4.9
Revenue EBITDA EBITDA Margin (%) PAT EPS (Rs) Source: Company, Emkay Research	8,466 2,203 26.0 989 2.5	2,449 27.9 1,421 3.5	2,733 25.2 1,061 2.6	2,938 22.0 1,969 4.9	3,15 ⁴ 17.(1,979 4.(Mar-1)
Revenue EBITDA EBITDA Margin (%) PAT EPS (Rs) Source: Company, Emkay Research Shareholding Pattern (%)	8,466 2,203 26.0 989 2.5 Mar-18	2,449 27.9 1,421 3.5 Jun-18	2,733 25.2 1,061 2.6 Sep-18	2,938 22.0 1,969 4.9 Dec-18	3,15 ⁻¹ 17.6 1,979 4.9 Mar-19 53.8
Revenue EBITDA EBITDA Margin (%) PAT EPS (Rs) Source: Company, Emkay Research Shareholding Pattern (%) Promoters	8,466 2,203 26.0 989 2.5 Mar-18 54.0	2,449 27.9 1,421 3.5 Jun-18 54.0	2,733 25.2 1,061 2.6 Sep-18 53.9	2,938 22.0 1,969 4.9 Dec-18 53.8	3,151 17.6

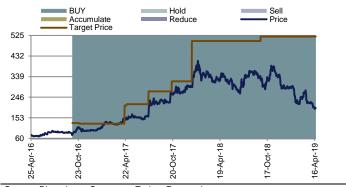
Source: Capitaline

Enkay Research is also available on www.enkayglobal.com, Bloomberg EMKAY<GO>, Reuters and DOWJONES. DBS Bank Ltd, DBS Vickers Securities (Singapore) Pte Ltd,its respective connected and associated corporations and affiliates are the distributors of the research reports, please refer to the last page of the report on Restrictions on Distribution. In Singapore, this research report or research analyses may only be distributed to Institutional Investors, Expert Investors or Accredited Investors as defined in the Securities and Futures Act, Chapter 289 of Singapore

RECOMMENDATION HISTORY TABLE

Date	Closing Price	ТР	Period (months)	Rating	Analyst
24-Jan-19	291	520	12m	Buy	Anubhav Gupta
10-Jan-19	290	520	12m	Buy	Anubhav Gupta
14-Dec-18	289	520	12m	Buy	Anubhav Gupta
24-Oct-18	324	520	12m	Buy	Anubhav Gupta
21-Sep-18	325	520	12m	Buy	Anubhav Gupta
19-Jul-18	302	500	12m	Buy	Anubhav Gupta
06-Jul-18	290	500	12m	Buy	Anubhav Gupta
18-May-18	317	500	12m	Buy	Anubhav Gupta
25-Apr-18	336	500	12m	Buy	Anubhav Gupta
26-Feb-18	364	500	12m	Buy	Anubhav Gupta
01-Jan-18	294	500	12m	Buy	Anubhav Gupta
16-Oct-17	262	318	12m	Buy	Anubhav Gupta
19-Jul-17	173	272	12m	Buy	Anubhav Gupta
22-May-17	161	214	12m	Buy	Anubhav Gupta
26-Apr-17	151	214	12m	Buy	Anubhav Gupta
18-Apr-17	140	208	12m	Buy	Anubhav Gupta
18-Jan-17	109	126	12m	Buy	Anubhav Gupta
28-Nov-16	95	126	12m	Buy	Anubhav Gupta
04-Nov-16	92	126	12m	Buy	Anubhav Gupta
27-Oct-16	106	126	12m	Buy	Anubhav Gupta
30-Sep-16	80	129	12m	Buy	Anubhav Gupta

RECOMMENDATION HISTORY CHART



Source: Bloomberg, Company, Emkay Research

Source: Company, Emkay Research

Emkay Research is also available on www.emkayglobal.com, Bloomberg EMKAY<GO>, Reuters and DOWJONES. DBS Bank Ltd, DBS Vickers Securities (Singapore) Pte Ltd,its respective connected and associated corporations and affiliates are the distributors of the research reports, please refer to the last page of the report on Restrictions on Distribution. In Singapore, this research report or research real-ses may only be distributed to Institutional Investors, Expert Investors or Accredited Investors as defined in the Securities and Futures Act, Chapter 289 of Singapore

Emkay Alpha Portfolio – India SMID



Analyst: Anubhav Gupta

Contact Details	Jubilant
anubhav.gupta@emkayglobal.com	L&T Inf
+91 22 6612 1336	Max Fir
Sector	Mphasi
Midcaps	Orient F
Analyst bio	Persiste
	Radico
Anubhav Gupta holds an MBA and brings in total 12 years of research experience.	SRF
in total 12 years of research experience.	Starlita

in total 12 years of research experience. His team currently covers 10 midcap stocks across sectors.

Exhibit 8: EAP sector portfolio

Company Name	India SMID Weight (%)
APL Apollo Tubes	9
Bajaj Electricals	8
Cholamandalam Finance	3
City Union Bank	4
Cummins India	3
Delta Corp	4
Exide Industries	3
Granules India	3
Gujarat Gas	3
Jubilant FoodWorks	3
L&T Infotech	4
Max Financial	3
Mphasis	4
Orient Refractories	3
Persistent Systems	2
Radico Khaitan	9
SRF	4
Sterlite Tech	9
Sunteck Realty	8
V2 Retail	4
Varun Beverages	7
Cash	0

Since SMID is a discretionary portfolio it is benchmarked to the performance of BSE400 SMID Index Source: Emkay Research

Exhibit 9: Sector portfolio NAV

	Base	Current			
	1-Apr-19	22-Apr-19	3m	6m	12m
EAP - SMID	100.0	95.1			
BSEMS400 Equal Weighted Portfolio (ETF)	100.0	97.5			

*Performance measurement base date 1st April 2019

Source: Emkay Research

Emkay Rating Distribution

Ratings	Expected Return within the next 12-18 months.	
BUY	Over 15%	
HOLD	Between -5% to 15%	
SELL	Below -5%	
SELL	Below -5%	

Completed Date: 24 Apr 2019 02:13:23 (SGT) Dissemination Date: 24 Apr 2019 02:14:23 (SGT)

Sources for all charts and tables are Emkay Research unless otherwise specified.

GENERAL DISCLOSURE/DISCLAIMER BY EMKAY GLOBAL FINANCIAL SERVICES LIMITED (EGFSL):

Emkay Global Financial Services Limited (CIN-L67120MH1995PLC084899) and its affiliates are a full-service, brokerage, investment banking, investment management and financing group. Emkay Global Financial Services Limited (EGFSL) along with its affiliates are participants in virtually all securities trading markets in India. EGFSL was established in 1995 and is one of India's leading brokerage and distribution house. EGFSL is a corporate trading member of Bombay Stock Exchange Limited (BSE), National Stock Exchange of India Limited (NSE), MCX Stock Exchange Limited (MCX-SX). EGFSL along with its subsidiaries offers the most comprehensive avenues for investments and is engaged in the businesses including stock broking (Institutional and retail), merchant banking, commodity broking, depository participant, portfolio management, insurance broking and services rendered in connection with distribution of primary market issues and financial products like mutual funds, fixed deposits. Details of associates are available on our website i.e. www.emkayglobal.com

EGFSL is registered as Research Analyst with SEBI bearing registration Number INH000000354 as per SEBI (Research Analysts) Regulations, 2014. EGFSL hereby declares that it has not defaulted with any stock exchange nor its activities were suspended by any stock exchange with whom it is registered in last five years, except that NSE had disabled EGFSL from trading on October 05, October 08 and October 09, 2012 for a manifest error resulting into a bonafide erroneous trade on October 05, 2012. However, SEBI and Stock Exchanges have conducted the routine inspection and based on their observations have issued advice letters or levied minor penalty on EGFSL for certain operational deviations in ordinary/routine course of business. EGFSL has not been debarred from doing business by any Stock Exchange / SEBI or any other authorities; nor has its certificate of registration been cancelled by SEBI at any point of time.

EGFSL offers research services to clients as well as prospects. The analyst for this report certifies that all of the views expressed in this report accurately reflect his or her personal views about the subject company or companies and its or their securities, and no part of his or her compensation was, is or will be, directly or indirectly related to specific recommendations or views expressed in this report.

Other disclosures by Emkay Global Financial Services Limited (Research Entity) and its Research Analyst under SEBI (Research Analyst) Regulations, 2014 with reference to the subject company(s) covered in this report

EGFSL and/or its affiliates may seek investment banking or other business from the company or companies that are the subject of this material. Our salespeople, traders, and other professionals may provide oral or written market commentary or trading strategies to our clients that reflect opinions that are contrary to the opinions expressed herein, and our proprietary trading and investing businesses may make investment decisions that may be inconsistent with the recommendations expressed herein. In reviewing these materials, you should be aware that any or all of the foregoing, among other things, may give rise to real or potential conflicts of interest including but not limited to those stated herein. Additionally, other important information regarding our relationships with the company or companies that are the subject of this material is provided herein. This report is not directed to, or intended for distribution to or use by, any person or entity who is a citizen or resident of or located in any locality, state, country or other jurisdiction where such distribution, publication, availability or use would be contrary to law or regulation or which would subject EGFSL or its group companies to any registration or licensing requirement within such jurisdiction. Specifically, this document does not constitute an offer to or solicitation to any U.S. person for the purchase or sale of any financial instrument or as an official confirmation of any transaction to any U.S. person. Unless otherwise stated, this message should not be construed as official confirmation of any transaction. No part of this document may be used by private customers in United Kingdom. All material presented in this report, unless specifically indicated otherwise, is under copyright to Emkay. None of the material, nor its content, nor any copy of it, may be altered in any way, transmitted to, copied or distributed to any other party, without the prior express written permission of EGFSL . All trademarks, service marks and logos used in this report are trademarks or registered trademarks of EGFSL or its Group Companies. The information contained herein is not intended for publication or distribution or circulation in any manner whatsoever and any unauthorized reading, dissemination, distribution or copying of this communication is prohibited unless otherwise expressly authorized. Please ensure that you have read "Risk Disclosure Document for Capital Market and Derivatives Segments" as prescribed by Securities and Exchange Board of India before investing in Indian Securities Market. In so far as this report includes current or historic information, it is believed to be reliable, although its accuracy and completeness cannot be guaranteed.

• This publication has not been reviewed or authorized by any regulatory authority. There is no planned schedule or frequency for updating research publication relating to any issuer.

• Please contact the primary analyst for valuation methodologies and assumptions associated with the covered companies or price targets

Disclaimer for U.S. persons only: This research report is a product of Emkay Global Financial Services Limited (Emkay), which is the employer of the research analyst(s) who has prepared the research report. The research analyst(s) preparing the research report is/are resident outside the United States (U.S.) and are not associated persons of any U.S. regulated broker-dealer and therefore the analyst(s) is/are not subject to supervision by a U.S. broker-dealer, and is/are not required to satisfy the regulatory licensing requirements of Financial Institutions Regulatory Authority (FINRA) or required to otherwise comply with U.S. rules or regulations regarding, among other things, communications with a subject company, public appearances and trading securities held by a research analyst account. This report is intended for distribution to "Major Institutional Investors" as defined by Rule 15a-6(b)(4) of the U.S. Securities and Exchange Act, 1934 (the Exchange Act) and interpretations thereof by U.S. Securities and Exchange Commission (SEC) in reliance on Rule 15a 6(a)(2). If the recipient of this report is not a Major Institutional Investor as specified above, then it should not act upon this report and return the same to the sender. Further, this report may not be copied, duplicated and/or transmitted onward to any U.S. person, which is not the Major Institutional Investors. In reliance on the exemption from registration provided by Rule 15a-6 of the Exchange Act and interpretations thereof by the SEC in order to conduct certain business with Major Institutional Investors.

GENERAL DISCLOSURE/DISCLAIMER BY DBS BANK LTD AS DISTRIBUTOR OF THE RESEARCH REPORT

This report is solely intended for the clients of DBS Bank Ltd, its respective connected and associated corporations and affiliates only and no part of this document may be (i) copied, photocopied or duplicated in any form or by any means or (ii) redistributed without the prior written consent of DBS Bank Ltd.

The research set out in this report is based on information obtained from sources believed to be reliable, but we (which collectively refers to DBS Bank Ltd, its respective connected and associated corporations, affiliates and their respective directors, officers, employees and agents (collectively, the "DBS Group") have not conducted due diligence on any of the companies, verified any information or sources or taken into account any other factors which we may consider to be relevant or appropriate in preparing the research. Accordingly, we do not make any representation or warranty as to the accuracy, completeness or correctness of the research set out in this report. Opinions expressed are subject to change without notice. This research is prepared for general circulation. Any recommendation contained in this document does not have regard to the specific investment objectives, financial situation and the particular needs of any specific addressee. This document is for the information of addressees only and is not to be taken in substitution for the exercise of judgement by addressees, who should obtain separate independent legal or financial advice. The DBS Group accepts no liability whatsoever for any direct, indirect and/or consequential loss (including any claims for loss of profit) arising from any use of and/or reliance upon this document and/or further communication given in relation to this document. This document is not to be construed as an offer or a solicitation of an offer to buy or sell any securities. The DBS Group, along with its affiliates and/or persons associated with any of them may from time to time have interests in the securities mentioned in this document. The DBS Group, may have positions in, and may effect transactions in securities mentioned herein and may also perform or seek to perform broking, investment banking and other banking services for these companies. Any valuations, opinions, estimates, forecasts, ratings or risk assessments herein constitutes a judgment as of the date of this report, and there can be no assurance that future results or events will be consistent with any such valuations, opinions, estimates, forecasts, ratings or risk assessments. The information in this document is subject to change without notice, its accuracy is not guaranteed, it may be incomplete or condensed, it may not contain all material information concerning the company (or companies) referred to in this report and the DBS Group is under no obligation to update the information in this report. This publication has not been reviewed or authorized by any regulatory authority in Singapore, Hong Kong or elsewhere. There is no planned schedule or frequency for updating research publication relating to any issuer.

The valuations, opinions, estimates, forecasts, ratings or risk assessments described in this report were based upon a number of estimates and assumptions and are inherently subject to significant uncertainties and contingencies. It can be expected that one or more of the estimates on which the valuations, opinions, estimates, forecasts, ratings or risk assessments were based will not materialize or will vary significantly from actual results. Therefore, the inclusion of the valuations, opinions, estimates, forecasts, ratings or risk assessments described herein IS NOT TO BE RELIED UPON as a representation and/or warranty by the DBS Group (and/or any persons associated with the aforesaid entities), that: (a) such valuations, opinions, estimates, forecasts, ratings or risk assessments were based will be consistent with any such valuations, opinions, estimates, forecasts, ratings or risk assessments described herein. Please contact the primary analyst for valuation methodologies and assumptions associated with the covered companies or price targets. Any assumptions made in this report that refers to commodities, are for the purposes of making forecasts for the company (or companies) mentioned herein. They are not to be construed as recommendations to trade in the physical commodity or in the futures contract relating to the commodity referred to in this report.

DBSVUSA, a US-registered broker-dealer, does not have its own investment banking or research department, has not participated in any public offering of securities as a manager or co-manager or in any other investment banking transaction in the past twelve months and does not engage in market-making.

ANALYST CERTIFICATION BY EMKAY GLOBAL FINANCIAL SERVICES LIMITED (EGFSL)

The research analyst(s) primarily responsible for the content of this research report, in part or in whole, certifies that the views about the companies and their securities expressed in this report accurately reflect his/her personal views. The analyst(s) also certifies that no part of his/her compensation was, is, or will be, directly or indirectly, related to specific recommendations or views expressed in the report. The research analyst (s) primarily responsible of the content of this research report, in part or in whole, certifies that he or his associate¹ does not serve as an officer, director or employee of the issuer or the new listing applicant (which includes in the case of a real estate investment trust, an officer of the management company of the real estate investment trust; and in the case of any other entity, an officer or its equivalent counterparty of the entity who is responsible for the management of the issuer or the new listing applicant). The research analyst(s) primarily responsible for the content of this research report or has associate does not have financial interests² in relation to an issuer or a new listing applicant that the analyst reviews. EGFSL has procedures in place to eliminate, avoid and manage any potential conflicts of interests that may arise in connection with the production of research reports. The research analyst(s) responsible for this report operates as part of a separate and independent team to the investment banking function of the EGFSL and procedures are in place to ensure that confidential information held by either the research or investment banking function is handled appropriately. There is no direct link of EGFSL compensation to any specific investment banking function of the EGFSL.

² Financial interest is defined as interest that are commonly known financial interest, such as investment in the securities in respect of an issuer or a new listing applicant, or financial accommodation arrangement between the issuer or the new listing applicant and the firm or analysis. This term does not include commercial lending conducted at the arm's length, or investments in any collective investment scheme other than an issuer or new listing applicant notwithstanding the fact that the scheme has investments in securities in respect of an issuer or a new listing applicant.

Emkay Research is also available on www.emkayglobal.com, Bloomberg EMKAY<GO>, Reuters and DOWJONES. DBS Bank Ltd, DBS Vickers Securities (Singapore) Pte Ltd, its respective connected and associated corporations and affiliates are the distributors of the research reports, please refer to the last page of the report on Restrictions on Distribution. In Singapore, this research report or research realyses may only be distributed to Institutional Investors, Expert Investors or Accredited Investors as defined in the Securities and Futures Act, Chapter 289 of Singapore

¹ An associate is defined as (i) the spouse, or any minor child (natural or adopted) or minor step-child, of the analyst; (ii) the trustee of a trust of which the analyst, his spouse, minor child (natural or adopted) or minor step-child, is a beneficiary or discretionary object; or (iii) another person accustomed or obliged to act in accordance with the directions or instructions of the analyst.

COMPANY-SPECIFIC / REGULATORY DISCLOSURES BY EMKAY GLOBAL FINANCIAL SERVICES LIMITED (EGFSL):

Disclosures by Emkay Global Financial Services Limited (Research Entity) and its Research Analyst under SEBI (Research Analyst) Regulations, 2014 with reference to the subject company(s) covered in this report-:

- 1. EGFSL, its subsidiaries and/or other affiliates do not have a proprietary position in the securities recommended in this report as of April 23, 2019
- 2. EGFSL, and/or Research Analyst does not market make in equity securities of the issuer(s) or company(ies) mentioned in this Research Report Disclosure of previous investment recommendation produced:
- 3. EGFSL may have published other investment recommendations in respect of the same securities / instruments recommended in this research report during the preceding 12 months. Please contact the primary analyst listed in the first page of this report to view previous investment recommendations published by EGFSL in the preceding 12 months.
- 4. EGFSL, its subsidiaries and/or other affiliates and Research Analyst or his/her relative's does not have any material conflict of interest in the securities recommended in this report as of April 23, 2019.
- EGFSL, its subsidiaries and/or other affiliates and Research Analyst or his/her relative's does not have actual/beneficial ownership of 1% or more securities of the subject company at the end of the month immediately preceding the April 23, 2019
- 6. EGFSL, its subsidiaries and/or other affiliates and Research Analyst have not received any compensation in whatever form including compensation for investment banking or merchant banking or brokerage services or for products or services other than investment banking or merchant banking or brokerage services from securities recommended in this report (subject company) in the past 12 months.
- 7. EGFSL, its subsidiaries and/or other affiliates and/or and Research Analyst have not received any compensation or other benefits from securities recommended in this report (subject company) or third party in connection with the research report.
- 8. Securities recommended in this report (Subject Company) has not been client of EGFSL, its subsidiaries and/or other affiliates and/or and Research Analyst during twelve months preceding the April 23, 2019

Emkay Research is also available on www.emkayglobal.com, Bloomberg EMKAY<GD>, Reuters and DOWJONES. DBS Bank Ltd, DBS Vickers Securities (Singapore) Pte Ltd,its respective connected and associated corporations and affiliates are the distributors of the research reports, please refer to the last page of the report on Restrictions on Distribution. In Singapore, this research ranalyses may only be distributed to Institutional Investors, Expert Investors or Accredited Investors as defined in the Securities and Futures Act, Chapter 289 of Singapore

COMPANY-SPECIFIC / REGULATORY DISCLOSURES BY DBS BANK LTD AS DISTRIBUTOR OF THE RESEARCH REPORT

1. DBS Bank Ltd., DBS HK, DBS Vickers Securities (Singapore) Pte Ltd ("DBSVS") or their subsidiaries and/or other affiliates do not have a proprietary position in the securities recommended in this report as of 30 Apr 2018.

2. Neither DBS Bank Ltd nor DBS HK market makes in equity securities of the issuer(s) or company(ies) mentioned in this Research Report.

Compensation for investment banking services:

3. DBSVUSA, does not have its own investment banking or research department, nor has it participated in any public offering of securities as a manager or co-manager or in any other investment banking transaction in the past twelve months. Any US persons wishing to obtain further information, including any clarification on disclosures in this disclaimer, or to effect a transaction in any security discussed in this document should contact DBSVUSA exclusively.

Disclosure of previous investment recommendation produced:

4. DBS Bank Ltd. DBS Vickers Securities (Singapore) Pte Ltd ("DBSVS"), their subsidiaries and/or other affiliates may have published other investment recommendations in respect of the same securities / instruments recommended in this research report during the preceding 12 months. Please contact the primary analyst listed in the first page of this report to view previous investment recommendations published by DBS Bank Ltd. DBS Vickers Securities (Singapore) Pte Ltd ("DBSVS"), their subsidiaries and/or other affiliates in the preceding 12 months.

RESTRICTIONS ON DISTRIBUTION

General	This report is not directed to, or intended for distribution to or use by, any person or entity who is a citizen or resident of or located in any locality, state, country or other jurisdiction where such distribution, publication, availability or use would be contrary to law or regulation.
Australia	This report is not for distribution into Australia.
Hong Kong	This report is not for distribution into Hong Kong.
Indonesia	This report is being distributed in Indonesia by PT DBS Vickers Sekuritas Indonesia.
Malaysia	This report is not for distribution into Malaysia.
Singapore	This report is distributed in Singapore by DBS Bank Ltd (Company Regn. No. 16800306E) or DBSVS (Company Regn. No. 1860024G) both of which are Exempt Financial Advisers as defined in the Financial Advisers Act and regulated by the Monetary Authority of Singapore. DBS Bank Ltd and/or DBSVS, may distribute reports produced by its respective foreign entities, affiliates or other foreign research houses pursuant to an agreement under Regulation 32C of the financial Advisers Regulations. Singapore recipients should contact DBS Bank Ltd at 6327 2288 for matters arising from, or in connection with the report.
Thailand	This report is being distributed in Thailand by DBS Vickers Securities (Thailand) Co Ltd.
United Kingdom	This report is disseminated in the United Kingdom by DBS Vickers Securities (UK) Ltd, ("DBSVUK"). DBSVUK is authorised and regulated by the Financial Conduct Authority in the United Kingdom. In respect of the United Kingdom, this report is solely intended for the clients of DBSVUK, its respective connected and associated corporations and affiliates only and no part of this document may be (i) copied, photocopied or duplicated in any form or by any means or (ii) redistributed without the prior written consent of DBSVUK. This communication is directed at persons having professional experience in matters relating to investments. Any investment activity following from this communication will only be engaged in with such persons. Persons who do not have professional experience in matters relating to investments should not rely on this communication.
Dubai International Financial Centre	This research report is being distributed by DBS Bank Ltd., (DIFC Branch) having its office at units 608-610, 6 th Floor, Gate Precinct Building 5, PO Box 506538, Dubai International Financial Centre (DIFC), Dubai, United Arab Emirates. DBS Bank Ltd., (DIFC Branch) is regulated by The Dubai Financial Services Authority. This research report is intended only for professional clients (as defined in the DFSA rulebook) and no other person may act upon it.
United Arab Emirates	This report is provided by DBS Bank Ltd (Company Regn. No. 196800306E) which is an Exempt Financial Adviser as defined in the Financial Advisers Act and regulated by the Monetary Authority of Singapore. This report is for information purposes only and should not be relied upon or acted on by the recipient or considered as a solicitation or inducement to buy or sell any financial product. It does not constitute a personal recommendation or take into account the particular investment objectives, financial situation, or needs of individual clients. You should contact your relationship manager or investment adviser if you need advice on the merits of buying, selling or holding a particular investment. You should note that the information in this report may be out of date and it is not represented or warranted to be accurate, timely or complete. This report or any portion thereof may not be reprinted, sold or redistributed without our written consent.
United States	DBSVUSA did not participate in its preparation. The research analyst(s) named on this report are not registered as research analysts with FINRA and are not associated persons of DBSVUSA. The research analyst(s) are not subject to FINRA Rule 2241 restrictions on analyst compensation, communications with a subject company, public appearances and trading securities held by a research analyst. This report is being distributed in the United States by DBSVUSA, which accepts responsibility for its contents. This report may only be distributed to Major U.S. Institutional Investors (as defined in SEC Rule 15a-6) and to such other institutional investors and qualified persons as DBSVUSA may authorize. Any U.S. person receiving this report who wishes to effect transactions in any securities referred to herein should contact DBSVUSA directly and not its affiliate.
Other jurisdictions	In any other jurisdictions, except if otherwise restricted by laws or regulations, this report is intended only for qualified, professional, institutional or sophisticated investors as defined in the laws and regulations of such jurisdictions.

Emkay Global Financial Services Ltd.

CIN - L67120MH1995PLC084899

7th Floor, The Ruby, Senapati Bapat Marg, Dadar - West, Mumbai - 400028. India

Tel: +91 22 66121212 Fax: +91 22 66121299 Web: www.emkayglobal.com

Emkay Research is also available on www.emkayglobal.com, Bloomberg EMKAY<GO>, Reuters and DOWJONES. DBS Bank Ltd, DBS Vickers Securities (Singapore) Pte Ltd,its respective connected and associated corporations and affiliates are the distributors of the research reports, please refer to the last page of the report on Restrictions on Distribution. In Singapore, this research report or research reports, please refer to the

SINGAPORE

DBS Bank Ltd Contact: Janice Chua 12 Marina Boulevard, Marina Bay Financial Centre Tower 3 Singapore 018982 Tel. 65-6878 8888 Fax: 65 65353 418 e-mail: equityresearch@dbs.com Company Regn. No. 196800306E

THAILAND

DBS Vickers Securities (Thailand) Co Ltd

Contact: Chanpen Sirithanarattanakul 989 Siam Piwat Tower Building, 9th, 14th-15th Floor Rama 1 Road, Pathumwan, Nagkok Thailand 10330 Tel. 66 2 857 7831 Fax: 66 2 658 1269 e-mail: research@th.dbs.com Company Regn. No 0105539127012 Securities and Exchange Commission, Thailand

INDONESIA

PT DBS Vickers Sekuritas (Indonesia)

Contact: Maynard Priajaya Arif DBS Bank Tower Ciputra World 1, 32/F JI. Prof. Dr. Satrio Kav. 3-5 Jakarta 12940, Indonesia Tel. 62 21 3003 4900 Fax: 62 21 3003 4943 e-mail: research@id.dbsvickers.com

Emkay Research is also available on www.emkayglobal.com, Bloomberg EMKAY<GO>, Reuters and DOWJONES. DBS Bank Ltd, DBS Vickers Securities (Singapore) Ple Ltd,its respective connected and associated corporations and affiliates are the distributors of the research reports, please refer to the last page of the report on Restrictions on Distribution. In Singapore, this research report or research reports, please refer to the

Anublin

Anubhav Gupta, MBA anubhav.gupta@emkayglobal.com +91-022-66121336

Emkay Research is also available on www.emkayglobal.com, Bloomberg EMKAY<GO>, Reuters and DOWJONES. DBS Bank Ltd, DBS Vickers Securities (Singapore) Pte Ltd, its respective connected and associated corporations and affiliates are the distributors of the research reports, please refer to the last page of the report on Restrictions on Distribution. In Singapore, this research report or research analyses may only be distributed to Institutional Investors, Expert Investors or Accredited Investors as defined in the Securities and Futures Act, Chapter 289 of Singapore

ED: ANISH MATHEW SA: DHANANJAY SINHA